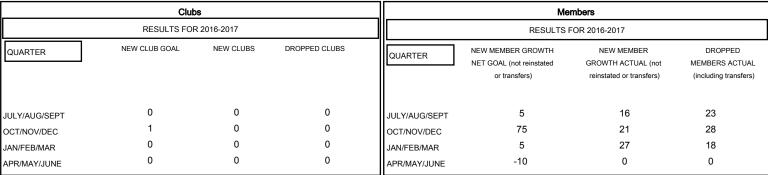


MONTHLY MEMBERSHIP PROGRESS REPORT

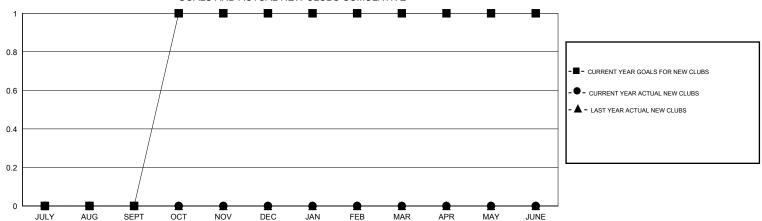
District 20 Y1

Results as of: 3/31/2017

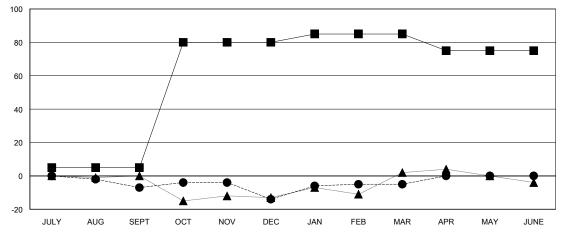








GOALS AND ACTUAL MEMBERS CUMULATIVE



-=-	NEW MEMBER GROWTH NET GOAL
-•-	NEW MEMBER GROWTH ACTUAL

- LAST YEAR MEMBERSHIP ACTUAL

DROPPED CLUBS: 0	
DROPPED MEMBERS	
DECEASED	16
CLUB CANCELLED	0
OTHER	53

69

26 CLUBS OF 44 ADDED 1 OR MORE NEW MEMBERS	GENDER DIST MALE FEMALE	RIBUTION 821 (72.08%) 318 (27.92%)	
CLICK HERE FOR CUMULATIVE	TOTAL FAMILY UNIT	TOTAL FAMILY UNIT MEMBERS	
MEMBERSHIP DATA			00

DUES

FAMILY MEMBERS PAYING HALF

98

TOTAL